

# Trinity Lx150 (ASME) High Efficiency Gas Condensing Boiler

#### **Submittal Sheet**

Section 1 - Specifications Section 2 - Dimensions Section 3 - Electrical

Project Name:	Date:
<b>Location:</b>	
<b>Engineer:</b>	
Contractor:	Rep:
√ SDEC	IEICATIONS

# SPECIFICATIO

### **General Specifications**

- ► Product Features
  - Certified to ANSI Z21.13 / CSA 4.9 Gas-fired Boiler Standard
  - ASME "H" stamped boiler, designed and constructed in compliance with the ASME Boiler and Pressure Vessel Code Section IV
  - SA-249 TP316L Stainless Steel Heat Exchanger
  - Maximum operating pressure 145 psi [1000 kPa]
  - Field conversion from Natural Gas (factory) to Propane
  - Modulating burner, 6:1 turndown
  - Direct Spark Ignition
  - Wall or floor mounting
  - Zero clearance to combustibles
- ▶ Optional sidewall vent kit (NTI part # 82666 & 84357)

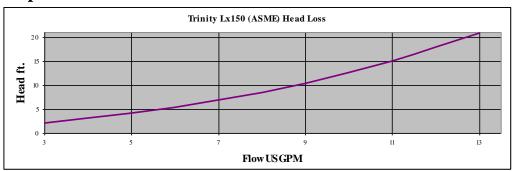
- ► Factory Supplied Items (cont'd)
  - 1 500ml bottle Fernox F1 Protector
  - 10K outdoor sensor (system sensor optional)
  - 30PSI ASME Relief Valve
  - 60PSI Pressure Gauge
- ► Control Features
  - · Integral microprocessor safety control
  - 2 central heat inputs (high & low temperature)
  - Domestic Hot Water Priority
  - Outdoor reset
  - Warm weather shutdown
  - Lead-Lag up to 8 Lx series boilers
  - Integrated Modbus RTU for connection to BMS gateways

Water Connections NPT, in.	Gas Connection NPT, in.	Vent/Air-Intake Pipe Diameter	Vent/Air-Intake Max. Length, NG/LP	Approx. Weight with Water
141 1, III.	111 1, 111.	in. [mm]	ft. [m]	lb. [kg]
1	1/2	3 [76]	105 / 50 [32 / 15.2]	100 [45.3]

#### **Heating Specifications**

In	put	Heating Capacity	AFUE %	Net I=B=R Rating BTU/hr	
Min BTU/hr [kW]	Max BTU/hr [kW]	BTU/hr [kW]	111 02 70	[kW]	
25,000 [7.3]	150,000 [44.0]	136,000 [53.3]	93.5	118,000 [34.8]	

#### **Performance Specifications**















NY Thermal Inc.

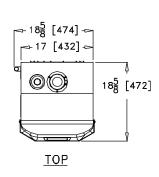


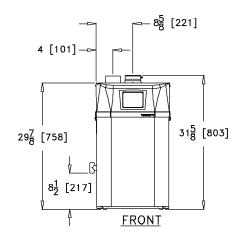
## Trinity Lx150 (ASME) **High Efficiency Gas Condensing** Boiler

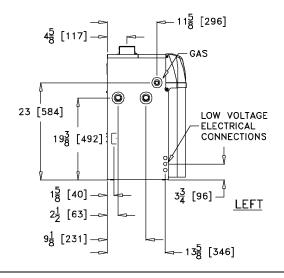
#### **Submittal Sheet**

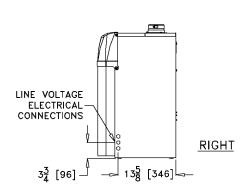
# **DIMENSIONS**

#### **Product Dimensions – in. [mm]**









### Recommended Clearances – in. [mm]

Тор	Front	Left	Right	Back	Bottom
24 [610]	24 [610]	24 [610]	4 [102]	0	0















# Trinity Lx150 (ASME) High Efficiency Gas Condensing Boiler

#### **Submittal Sheet**



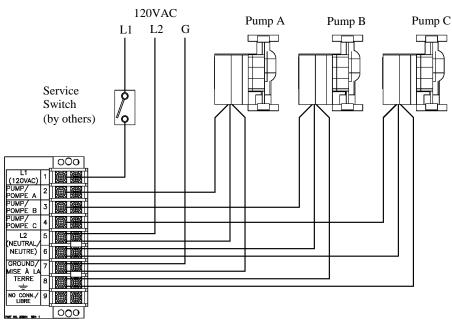
## **ELECTRICAL**

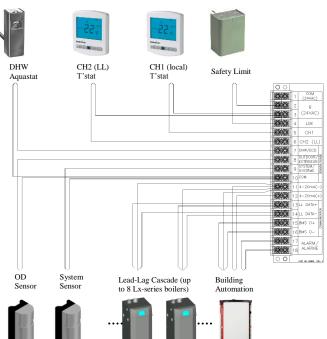
#### **Simplified Wiring Diagrams**

#### **Line Voltage Electrical:**

- ► 120VAC / 60 Hz / 1 Phase / 12 Amp
- ► Barrier Strip for field wiring terminations
- ▶ 3 Pump outputs
  - Indirect Domestic Hot Water (Pump A)
  - Boiler (Pump B)
  - Central Heat (Pump C)

Note: Pumps are field supplied.





#### Low Voltage Electrical:

- ► Barrier Strip for field wiring terminations
- ► 120/24 VAC Transformer 40VA (factory supplied)
- **▶** Inputs
  - CH1 thermostat (by others)
  - CH2 thermostat (by others)
  - Indirect DHW aquastat (by others) or DHW Tank sensor (factory option)
  - External Limit (by others)
  - Outdoor sensor (factory supplied)
  - System sensor (factory option)
  - 4-20mA external modulating control (by others)
- Outputs
  - Alarm dry contact (24VAC 0.63A max.)
- ► EIA-485 Modbus communications for Lead-Lag
- ► EIA-485 Modbus to BMS gateways (not shown). Optional available gateways:
  - BACnet/N2- NTI part # 84946
  - LonWorks- NTI part # 84947













NY Thermal Inc.